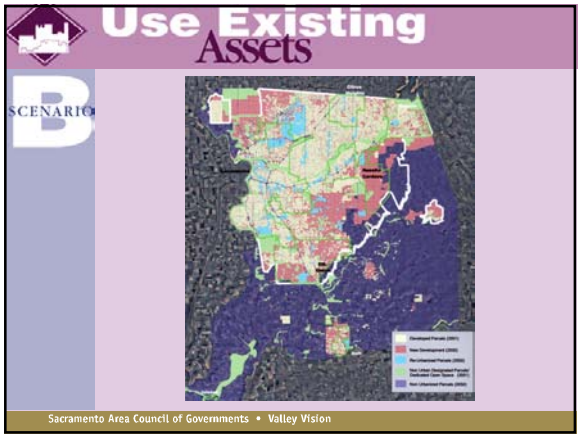
Use Existing Assets
SCENARIO B
Sacramento Area Council of Governments • Valley Vision

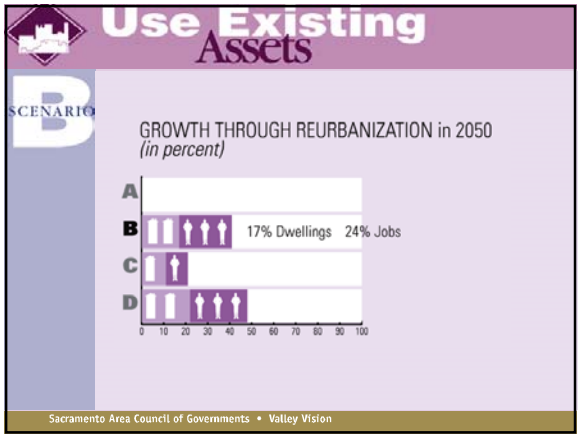
Use Existing Assets
SCENARIO B
GROWTH THROUGH REURBANIZATION in 2050
(in percent)
A
B
C
D
17% Dwellings
24% Jobs
0 10 20 30 40 50 60 70 80 90 100
Sacramento Area Council of Governments • Valley Vision

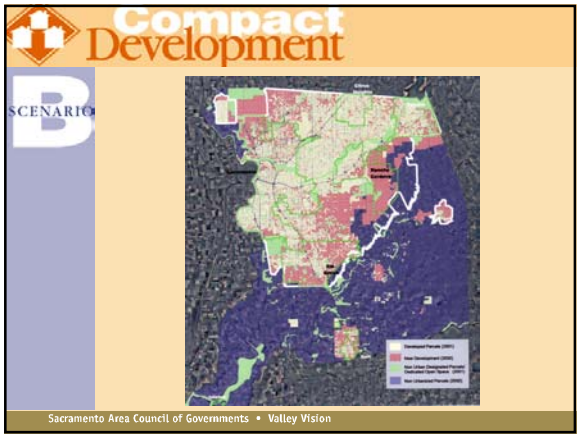
Compact Development
SCENARIO B
Sacramento Area Council of Governments • Valley Vision

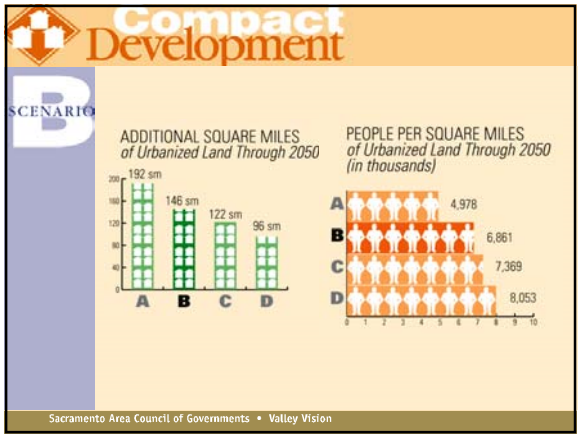
Compact Development
SCENARIO B
ADDITIONAL SQUARE MILES
of Urbanized Land Through 2050
192 sm
146 sm
122 sm
96 sm
A B C D
PEOPLE PER SQUARE MILES
of Urbanized Land Through 2050
(in thousands)
A 4,978
B 6,861
C 7,369
D 8,053
Sacramento Area Council of Governments • Valley Vision

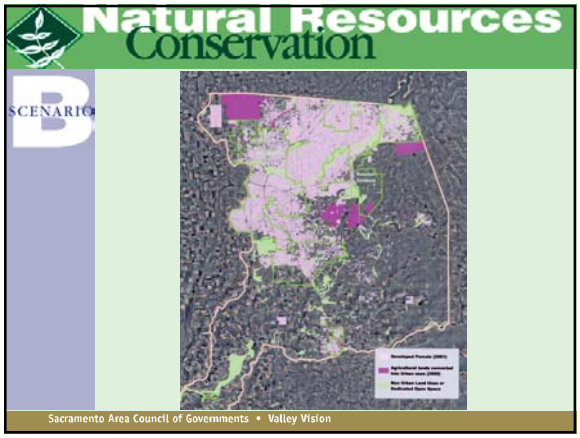
Natural Resources Conservation
SCENARIO B
Sacramento Area Council of Governments • Valley Vision

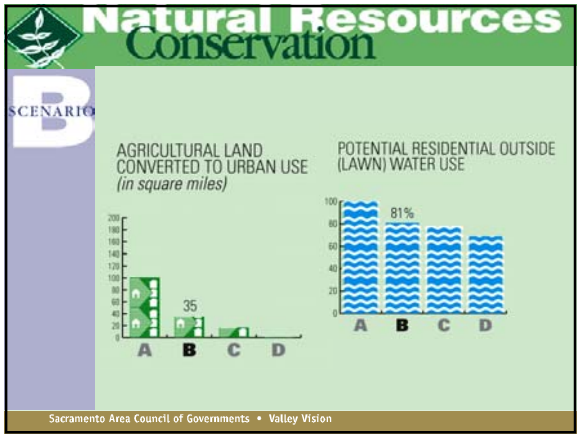
Natural Resources Conservation
SCENARIO B
AGRICULTURAL LAND
CONVERTED TO URBAN USE
(in square miles)
35
A B C D
POTENTIAL RESIDENTIAL OUTSIDE
(LAWN) WATER USE
81%
A B C D
Sacramento Area Council of Governments • Valley Vision